

DATE:

JOB:

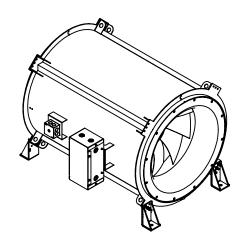
PROJECT:

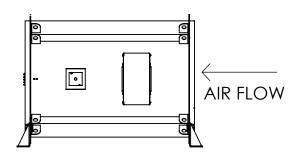
COMPANY:

SALES PERSON:

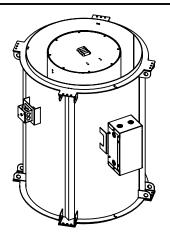
TAG:

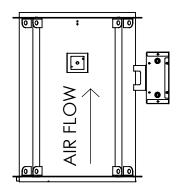
## MXI-ARRANGEMENT - 4, ACCESSORY SPEED CONTROLLER











VERTICAL DISCHARGE UPBLAST OR DOWNBLAST

## NOTE:

- 1. WIRING NOT SHOWN.
- 2. BOX SIZE AND SHAPE MAY VARY DEPENDING ON MOTOR SELECTION.
- 3. THIS DRAWING INTENDS TO SHOW EXAMPLE FOR POSITION OF CONDUIT BOX AND SPEED CONTROLLER IN DIFFERENT MOUNTING STYLES.
- 4. SPEED CONTROLLER CAN BE RELOCATED AS PER THE REQUIREMENT OF END USER.
- 5. CONDUIT BOX TO MEET OR EXCEED RATINGS OF SPEED CONTROLLER TYPE [INDOOR(IP20)OR OUTDOOR(NEMA3R)]

ALL DIMENSIONS ARE IN INCHES